

Genio









All Your Camera Robotic Needs

Genio has been desgin to perform in different situation, with a 6Kg payload and more interface option it enables user to choose and control the best POV Camera and Lens Configuration for their application without limitation. with it new **HDbaseT** interface alernative user is able to run up till 100meters RJ45 Cat5/6 for Control, SDI Video and Power.



Clean and Stable system set-up configuration

With different optional in-build interface user is able to choose from Either HDBaseT or RS422, TCP/IP, Single Mode Fiber.



Control Camera Parameter

Allow user to control the Camera parameter like an RCP on selected camera. Other than the standard Pan, Tilt, Zoom, Focus and Iris control Kxwell provide more control function like controlling Camera's GUI menu, AWB, ABB, Shutter, ND filter and Gain



Tally Indication & SDS (Self-Diagnostic System) Function

Tally Displays when live to air & Built-in SDS function which allow Robotic Head to keep record the operation duration and advice for maintenance after certain operation duration.



Wide Range of Camera and Lens choices

Support wide range of Pro-Video & Broadcast Cameras and Lens, allowing user to select the best equipment for their application needs.



Power Supply to Camera

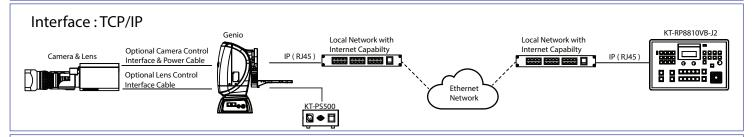
Genio able to supply power to camera, allowing user to control the robotic and the camera power from Kxwell Control Panel and no extra DC adaptor needed for camera.

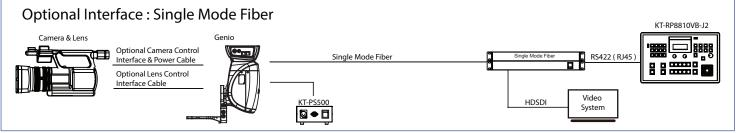



Variable Speed Control for pan, tilt and lens

Allow operator to have a smooth control on pan, tilt and lens with adjustable speed.

Control Interface: Interface: RS422 Genio Genio Camera & Lens Optional Camera Control Interface & Power Cable Optional Lens Control Interface Cable Optional Lens Control Interface Cable Optional Lens Control Interface Cable







Specification:

opcomodion.	
Item	Genio (KT-PD40xx)
Max Payload	6 Kg , 13.3 Lbs
Pan / Tilt Range	Pan: 300°; Tilt: +100°∼-100°(Support Limit Set)
Pan / Tilt Speed	Pan: 0.2°~45°/S; tilt: 0.1°~30°/S
Pre-Set Position	1000 (Pan, Tilt, Lens)
Noise Level	27dB
Working Temperature	-10°C ~ 45°C , 14F ~ 113F
Power supply	AC / DC 15 ~26 V
Wattage	24Watts (Excluding Camera)
Weight	4.5 Kg, 10 Lbs
Optional Install Mount	Tripod, Wall Mount, Ceiling Mount.
Communication Protocol	KXWELL Protocol(default), Sony Visca, Panasonic AW, PELCOD *Kxwell Protocol is Default, if apply others protocol control functions is limited
Tally	Support
Self Diagnostic System	Support
Interface	
RS422	1.2 Km
TCP/IP	100 m
Wireless Control (Option)	2 Km @ 433MHz; 300 m @ 2.4 GHz
3G Fiber (Option)	20 Km; Control signal and HD/SD SDI
HDBaseT (Option)	100 m; Control, SDI Video & Power in one RJ45 cable.
Control Panel	
KXWELL Control Panel	KT-RP8605, KT-RP8705, KT-RP8810VB/W-J2, KT-RP8800-J2,
	KT-TW8804-J2, KT-RP8910-J2

Dimension: Unit: mm

^{*}When HDBaseT interface selected, there will no others interface option.
*Above Information may vary accodring to requested configuration.



Understand Robotic Head Model Names



- ① Product
 - P: Pan / Tilt
- ② SDS Function
 - H: Without SDS Function
 - D: With SDS Function
- ③ Payload
 - 1 3: Payload < 5Kg
 - 4 5 : Payload 5Kg to 20Kg
 - 6 7 : Payload 21Kg to 50Kg

- Robotic Series
- **⑤** Compatible Camera
 - S1: Camera with Lanc Remote Interface & 8V DC
 - S2: Camera with Lanc Remote Interface & 12V DC
 - S3: Camera with 8 Round Pin Interface & 12V DC
 - S4: Camera with Lanc Remote Interface & 19V DC
 - S5: Camera with Multi Port Interface & 8V DC
 - P1: Camera with 2.5 & 3.5mm Remote Jack with 7.3V DC
 - P2 : Camera with 8 Round Pin Interface & 8V DC
 - P3: Camera with 8 Round Pin Interface & 12V DC
 - : POV Camera with Full Servo Analog Lens or Full Digital Servo Lens.

Full Servo Analog Lens - Canon KTS Lens / Fujinon MD Lens Full Digital Servo Lens - Canon IASE Lens / Fujinon RD (S6) Lens



^{*}Above Information subject to change without prior notice.

^{*}Compatible Camera Control Function may vary accordingly to the camera. (Kindly contact KXWELL for accurate controllable Function on camera)